

24th January, 2025

23128

23271

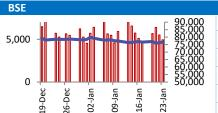
23091

23205

27066

94927

50



Open	76415
High	76744
Low	76202
Close	76520
Change	115
Volume (Lacs)	4608
Turnover (Rs.inCr)	4939



World Markets	Current	Previous	Pt. Chg	Var(%)
Dow	44565	44157	408	0.9%
Dow Futures	44772	44749	23	0.1%
Nasdaq	20054	20009	44	0.2%
FTSE	8565	8545	20	0.2%
Nikkei	40193	39959	234	0.6%
Hang Seng	20107	19701	407	2.1%
Gift Nifty	23317	23292	26	0.1%
Straits Singapore	3802	3807	(5)	-0.1%
South Korea	2538	2515	22	0.9%
Taiwan	23525	23525	Closed	Closed
Shanghai	3245	3230	14	0.4%

Commodity Prices	Current	Previous	Pt. Chg	Var(%)
Copper (\$/MT)	9232	9224	9	0.1%
Alumin (\$/MT)	2624	2634	(11)	-0.4%
Zinc (\$/MT)	2847	2900	(54)	-1.8%
Brent Crude (\$/bbl)	78	78	(0)	0.0%
Gold (\$/Ounce)	2777	2755	22	0.8%
Silver (\$/Ounce)	31	30	0	1.2%
Light Crude (\$/bbl)	75	75	(0)	0.0%
N G (\$/mmbtu)	4	4	(0)	-0.2%
Sugar (\$/MT)	487	478	9	1.9%
Rubber (Rs./kg)	191	190	1	0.3%
Baltic Dry Index	824	893	(69)	-7.7%

Currency Exchange Rate	Current	Previous	Var(%)
Rs./\$ rate	86.47	86.33	0.15%
Rs./ Euro	90.03	90.19	-0.18%
Rs./Chinese Yuan	11.87	11.88	-0.13%
Yen /\$ rate	155.92	156.05	-0.08%
\$ US/Euro	1.05	1.04	0.36%

Dollar Index	Current	Previous	Var(%)
Dollar Index	107.85	108.05	-0.19%

Support/ Resistance Levels for Today						
Nifty Bank Nifty Fut						
Support 1	23140	48370				
Support 2	23070	48000				
Resistance	23270	48940				

Securities in Ban For Trade				
ABFRL	PNB			
BANDHANBNK	LTF			
CANFINHOME	MANAPPURAM			
DIXON	MGL			
INDIA	MART			

Market Review

US: Stocks on Wall Street surged to new highs driven by a lateday rebound in technology companies.

Asia: Stocks in the Asia-Pacific region advanced on Friday tracking an overnight rally on Wall Street that pushed stocks to record highs. All eyes will be on the Bank of Japan, which is widely expected to raise interest rates today.

India: The Indian benchmark indices extended their gains to day two on Thursday, led by UltraTech Cement Ltd. and information-technology stocks on positive earnings and optimism over Donald Trump's AI policies. Market is expected to open on a positive note and likely to witness range bound move during the day.

Global economy: The Energy Information Administration released its weekly report on U.S. crude oil inventories, revealing a less-than-expected decrease in stockpiles, suggesting weaker demand for the commodity. The actual number of barrels of commercial crude oil held by U.S. firms decreased by 1.017 million barrels. This decline was less than the forecasted decrease of 2.1 million barrels, indicating that demand for crude oil was not as strong as predicted. When compared to the previous week's decrease of 1.962 million barrels, this week's decline in inventories was also significantly less.

Argentina's economy grew for the first time in half a year, posting a modest 0.1% year-on-year expansion in November that beat expectations. The data points to a possible turnaround for Argentina's battered economy, which was hit hard by libertarian President Javier Milei's tough austerity measures aimed at lowering inflation and stabilizing. The data compares with a 0.6% year-on-year contraction the prior month and is the first expansion since 1.4% growth in May last year, according to revised data.

Commodities: Oil markets sank on Friday, a day after U.S. President Donald Trump pressured OPEC and its de facto leader Saudi Arabia to lower prices in a broad push to drive up crude production.

Gold prices edged higher and were on track for a fourth straight weekly gain on Friday, as uncertainty about U.S. President Donald Trump's trade plans took wind out of the dollar's sail, boosting demand for the safe-haven asset.

Currency: The yen remained steady ahead of the Bank of Japan's expected 25-basis-point rate hike, while the dollar faced its worst weekly decline in two months due to unmaterialized tariff threats by U.S. President Trump.



FII Derivative Transactions (Rs. Cr)											
Contracts	Purc	hase	Se	II	Net	Open Inte	rest (OI)	OI (Previ	ous day)	Cha	nge
	Contract	Value	Contract	Value	Value	Contract	Value	Contract	Value	Contract	Value
Index Future	55949	3772	34132	3054	718	526101	40259	539900	40221	(13799)	38
Index Option	17388785	2526774	17270994	2526141	633	5625302	406452	6438666	609728	(813364)	(203276)
Stock Future	514879	32174	477673	30053	2121	5670544	349243	5683510	347227	(12966)	2016
Stock Option	1722695	112148	1712377	111770	378	1859005	114548	1826141	111405	32864	3143
Total	19682308	2674868	19495176	2671018	3850	13680952	910502	14488217	1108581	(807265)	(198079)

FII All Activity-BBG (Rs Cr)	Buy	Sell	Net
16-Jan-25	11551	15892	(4341)
17-Jan-25	10380	14007	(3627)
20-Jan-25	10401	14126	(3725)
21-Jan-25	10393	16721	(6328)
22-Jan-25	14400	17418	(3018)
Month to date- Jan	177215	232958	(55743)
FII (Prov.) (Rs Cr)	Buy	Sell	Net
17-Jan-25	10486	13805	(3318)
20-Jan-25	9473	13810	(4337)
21-Jan-25	9983	15903	(5920)
22-Jan-25	12937	16963	(4026)
23-Jan-25	13317	18779	(5463)
Month to date-Jan	178657	244978	(66322)
DII (Prov.) (Rs. Cr)	Buy	Sell	Net
DII (Prov.) (Rs. Cr) 17-Jan-25	Buy 12497	Sell 9924	
			Net
17-Jan-25	12497	9924	Net 2573
17-Jan-25 20-Jan-25	12497 15339	9924 11017	Net 2573 4322
17-Jan-25 20-Jan-25 21-Jan-25	12497 15339 14356	9924 11017 10855	Net 2573 4322 3500
17-Jan-25 20-Jan-25 21-Jan-25 22-Jan-25	12497 15339 14356 15437	9924 11017 10855 11797	Net 2573 4322 3500 3640
17-Jan-25 20-Jan-25 21-Jan-25 22-Jan-25 23-Jan-25	12497 15339 14356 15437 14413	9924 11017 10855 11797 10700	Net 2573 4322 3500 3640 3713
17-Jan-25 20-Jan-25 21-Jan-25 22-Jan-25 23-Jan-25 Month to date-Jan	12497 15339 14356 15437 14413 250260	9924 11017 10855 11797 10700 185718	Net 2573 4322 3500 3640 3713 64542
17-Jan-25 20-Jan-25 21-Jan-25 22-Jan-25 23-Jan-25 Month to date-Jan FII Debt - BBG (Rs. Cr)	12497 15339 14356 15437 14413 250260 Buy	9924 11017 10855 11797 10700 185718 Sell	Net 2573 4322 3500 3640 3713 64542 Net
17-Jan-25 20-Jan-25 21-Jan-25 22-Jan-25 23-Jan-25 Month to date-Jan FII Debt - BBG (Rs. Cr) 16-Jan-25	12497 15339 14356 15437 14413 250260 Buy 1953	9924 11017 10855 11797 10700 185718 Sell 1652	Net 2573 4322 3500 3640 3713 64542 Net 302
17-Jan-25 20-Jan-25 21-Jan-25 22-Jan-25 23-Jan-25 Month to date-Jan FII Debt - BBG (Rs. Cr) 16-Jan-25 17-Jan-25	12497 15339 14356 15437 14413 250260 Buy 1953 1752	9924 11017 10855 11797 10700 185718 Sell 1652 957	Net 2573 4322 3500 3640 3713 64542 Net 302 795
17-Jan-25 20-Jan-25 21-Jan-25 22-Jan-25 23-Jan-25 Month to date-Jan FII Debt - BBG (Rs. Cr) 16-Jan-25 17-Jan-25 20-Jan-25	12497 15339 14356 15437 14413 250260 Buy 1953 1752 975	9924 11017 10855 11797 10700 185718 Sell 1652 957 291	Net 2573 4322 3500 3640 3713 64542 Net 302 795 683

Market Breadth	BSE		N:	SE
	No. %		No.	%
Advance	2061	51%	1535	54%
Decline	1910	47%	1253	44%
Unchanged	96	2%	60	2%

Market Turnover	23-Jan	22-Jan	Var (%)
BSE Cash	4939	5503	-10%
NSE Cash	94927	96644	-2%
NSE Futures	144683	142827	1%
NSE Options	35887280	20785202	73%
Total (Rs.Cr)	36131831	21030175	72%

volatility index	23-Jan	_ 2.	2-Jan
Volatility Index	16.70	1	.6.77
Index DE TEM	22 Ion	Vii Illink	Va Lau

Index PE - TTM	23-Jan	Yr. High	Yr. Low
Sensex	22.0	25.7	21.8
Nifty	21.2	24.4	20.8

Corporate News

FSSAI directs Patanjali Foods to recall red chilli powder

The FSSAI has directed the company to recall a batch of chili powder due to non-conformance with food safety standards. (ET)

Greenlam Industries subsidiary begins chipboard production with ₹735 crore investment

The laminate manufacturer commenced commercial production of chipboard at its Andhra Pradesh facility. The facility has potential to generate revenue up to Rs 50 crore annually, at full capacity utilisation. (ET)

NHPC forms JV with power producer APGENCO for renewable energy projects

State-owned NHPC forms a joint venture with Andhra Pradesh Power Generation Corporation to develop renewable energy. Both companies hold a 50:50 equity stake, planning the integrated development of pumped storage hydro power and renewable energy projects including solar, floating solar, and wind. (TH)

Economy

Retail inflation for farm, rural workers eases in Dec

Retail inflation for farm and rural workers eased to 5.01% and 5.05% in December from 5.35% and 5.47 %, respectively, in November 2024. (ET)

India set to raise farm budget by over 15%, biggest increase in six years

The govt is aiming to boost agricultural spending by 15% to \$20 billion in the 2025/26 budget to improve rural incomes and curb inflation. The funds will focus on developing high-yield crops, enhancing storage and supply chain infrastructure, and boosting pulse, oilseed, vegetable, and dairy production. (ET)

International

Tesla announces revamped Model Y version in US priced at

Tesla has introduced an updated version of its Model Y in the United States, starting at \$59,990. The revamped model is now available for order in the U.S., with deliveries set to begin in March. The new version boasts an estimated Environmental Protection Agency range of 320 miles, a slight improvement over the previous model's 311 miles. (Inv)



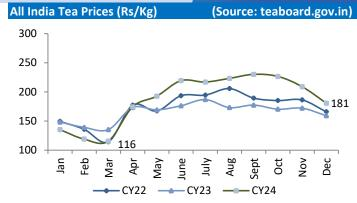
24th January, 2025

Top 5 Nifty Gainers	23-Jan	22-Jan	Var(%)
ULTRACEMCO	11421	10694	6.8%
GRASIM	2461	2388	3.1%
WIPRO	318	309	2.8%
SHRIRAMFIN	530	519	2.1%
EICHERMOT	5116	5010	2.1%
Top 5 Nifty Losers	23-Jan	22-Jan	Var(%)
Top 5 Nifty Losers BPCL	23-Jan 271	22-Jan 278	Var(%) -2.3%
<u> </u>			• • •
BPCL	271	278	-2.3%
BPCL KOTAKBANK	271 1895	278 1918	-2.3% -1.2%

BSE Index Watch	Last	1 day	1 wk	1 mth	1 yr
SENSEX	76520	0.2%	-0.7%	-2.5%	7.7%
MIDCAP	43409	1.8%	-0.8%	-6.3%	14.6%
SMLCAP	51250	0.7%	-2.0%	-6.9%	16.1%
AUTO	50826	1.1%	-1.6%	-1.0%	19.5%
BANKEX	54952	-0.4%	-1.8%	-5.6%	7.7%
Capital Goods	63430	0.3%	-1.1%	-7.5%	11.9%
FMCG	20313	0.3%	0.8%	-1.5%	0.9%
Health Care	43144	1.3%	1.4%	-2.2%	29.7%
IT	42751	1.5%	-0.1%	-1.7%	13.5%
METAL	28684	0.7%	1.5%	-3.1%	10.3%
Oil & Gas	25776	-0.5%	0.0%	-1.0%	3.9%
Power	6514	0.1%	-1.8%	-7.1%	8.1%
Realty	6889	1.3%	-5.6%	-17.5%	6.6%

NSE USD Futures	23-Jan	22-Jan	Var (%)
Jan Expiry (Rs./\$)	86.58	86.58	0.0%
Feb Expiry (Rs./\$)	86.47	86.40	0.1%
Total Turnover (Rs. Crore)	5059	3994	27%

Sectors	TTM PE
Auto	29.61
Auto Ancillary	44.23
Banking	13.26
Engineering	47.42
Cement	80.75
Diamonds & Jewellery	56.66
Housing Finance	25.15
Infrastructure & Const	32.87
Metals-Aluminium	36.17
Metal – Steel	16.09
Oil Expl.	12.68
Pharma	9.8
Power – Gen. Supp.	43.05
Information Tech.	26.69
Sugar	22.43
Telecom Serv. Prov.	70.99
Tyres	27.1



10 year G-Sec Yield	Current	Previous	Change
US	4.62%	4.64%	(2) bps
Japan	1.22%	1.21%	1 bps
India	6.73%	6.72%	1 bps
UK	4.64%	4.63%	0 bps
Libor 3 Mths	4.85%	4.85%	(0) bps

Indian Eco Data	Current	Previous	Var(%)
Forex Reserve (US\$ in bn)	626	626	0.0%
Inflation - WPI	1.89%	2.36%	(47) bps
Inflation - CPI	5.22%	5.48%	(73) bps

India GDP	Q2FY25	Q1FY25	Var(%)
Growth	5.36%	6.65%	(129) bps

Monetary Policy	Current	Previous	Change
Repo Rate	6.50%	6.50%	0 bps
Reverse Repo Rate	3.35%	3.35%	0 bps
CRR	4.00%	4.50%	(50) bps
O/S Banking System Liquidity (Rs bn)	-3086	-2733	(353.6)

IIP Growth %	Nov-24	Nov-23	Apr-Feb
IIP	5.2	2.5	4.4
Capital Goods	9.0	-1.1	4.5
Mining	5.8	1.3	4.1
Manufacturing	4.4	5.8	6.0
Electricity	1.9	7.0	3.6



24th January, 2025

ADR Price Movement									
Company	Price	Volume	Previous	Volume	Variance	No. of Share	ADR Price	BSE	Variance
	(US\$)		Day Price		(%)	Per ADR	(Rs.)	Price	(%)
Infosys Tech	21.78	10751949	21.61	9311589	0.79%	1	1883.26	1865.45	1.0%
Wipro	3.74	5952181	3.66	8759918	2.19%	1	323.39	317.70	1.8%
Dr.Reddy's	14.15	1881905	15.09	3461633	-6.23%	1	1223.52	1289.40	-5.1%
ICICI Bank	27.62	4281782	27.55	9355304	0.25%	2	1194.12	1201.75	-0.6%
HDFC Bank	58.96	4283808	60.68	5638947	-2.83%	3	1699.37	1664.90	2.1%

GDR's (US\$)						
	Prices	Prev. Close	Change	Var %		
L&T	40.40	40.60	(0.2)	-0.5%		
RIL	58.60	58.90	(0.3)	-0.5%		
SBI	86.10	86.50	(0.4)	-0.5%		

US Economy Data	Current	Previous
Inflation (%)(YoY)	2.90%	2.70%
Unemployment (%)	4.10%	4.20%

Interest Rate (%)	Current	Previous
Fed Rate	4.50%	4.75%

US GDP	Q2CY24	Q1CY24
Growth (QoQ Annualized)	3.10%	3.00%
China Economy Data	Current	Previous
China Economy Data GDP	Current 5.40%	Previous 4.60%

Economic Calendar	Date
Indian GDP Data	28 Feb
Indian Inflation Data CPI	12 Feb
Indian Inflation Data WPI	14 Feb
Indian Monetary Policy	07 Feb
India's Industrial Production (IIP)	12 Feb
US Inflation Data	12 Feb
US GDP	30 Jan
US Unemployment Data	07 Feb
US Fed Rate	30 Jan
China GDP	16 Apr
China Inflation Data	09 Feb

	Event Up	date
Name	Date	Purpose
BN Rathi Securities Ltd.	24/01/25	Stock Split from Rs.10/- to Rs.5/-
DCM Shriram Ltd.	24/01/25	Second Interim Dividend
Vidhi Specialty Food Ingredients Ltd.	24/01/25	Third Interim Dividend
KEI Industries Ltd.	27/01/25	Interim Dividend
Zensar Technologies Ltd.	28/01/25	Interim Dividend
MPS Ltd.	29/01/25	Interim Dividend
Persistent Systems Ltd.	29/01/25	Interim Dividend
Accelya Solutions India Ltd.	30/01/25	Interim Dividend
Housing & Urban Development Corporation		
Ltd.	30/01/25	Interim Dividend
Siemens Ltd.	30/01/25	Rs.12.00 per share(600%)Dividend
Coal India Ltd.	31/01/25	Second Interim Dividend
Indian Energy Exchange Ltd.	31/01/25	Interim Dividend
Kiduja India Ltd.	31/01/25	Stock Split from Rs.10/- to Re.1/-
Mohite Industries Ltd.	31/01/25	Stock Split from Rs.10/- to Re.1/-
Embassy Office Parks REIT	01/02/25	Income Distribution RITES
Gothi Plascon (India) Ltd.	01/02/25	Interim Dividend
Torrent Pharmaceuticals Ltd.	01/02/25	Interim Dividend
Godrej Consumer Products Ltd.	03/02/25	Interim Dividend
Emami Ltd.	04/02/25	Second Interim Dividend
Manba Finance Ltd.	05/02/25	Second Interim Dividend
Computer Age Management Services Ltd.	07/02/25	Interim Dividend
Page Industries Ltd.	13/02/25	Third Interim Dividend




Bulk Deal As On 23/01/25

BUIK Deal AS On 23/01/25 BSE						
Security Code	Security Name	Client Name	Deal	Quantity	Price	
531286	ADHHATA	MULTIPLIER SHARE & STOCK ADVISORS PRIVATE LIMITED	В	25000	45.51	
531286	ADHHATA	VISHAL V KOTHARI HUF	S	35000	45.51	
542865	ANUROOP	DHARABEN MAHESHBHAI PATEL	S	56445	23.93	
526935	ARUNIS	JAINAM UDAY SHAH	В	31500	138.31	
526935	ARUNIS	MULTIPLIER SHARE & STOCK ADVISORS PRIVATE LIMITED	S	20741	138.3	
526935	ARUNIS	NEO APEX VENTURE LLP	S	27508	138.31	
511664	BGIL	MAYUUR GUPTA	В	69180	7.97	
542678	CHCL	KAUSHAL SUNIL TAMBE	S	260000	3.27	
530755	CORNE	HIRJI PARBAT GADA	S	32592	10	
542906	EASUN	PRANAY KOCHAR	В	50000	55.1	
512441	ENBETRD	HITESH SINGH	S	1062343	14.18	
512441	ENBETRD	JNSP TRADING LLP	S	790000	14.29	
512441	ENBETRD	JNSP TRADING LLP	В	1694105	14.28	
512441	ENBETRD	NIRAV DINESHBHAI CHAUDHARI	В	350000	14.28	
512441	ENBETRD	SURAJ DILIP PAWAR	S	575109	14.29	
530407	EPIC	NEO APEX VENTURE LLP	В	40000	72.45	
			S		11.45	
521137	EUREKAI	SHAMAL KOLEKAR	-	50000		
544332	FABCLEAN	EPITOME TRADING AND INVESTMENTS	S	340800	263	
544332	FABCLEAN	MAVIRA GROWTH OPPORTUNITIES FUND	В	160000	263	
544332	FABCLEAN	MAVIRA GROWTH OPPORTUNITIES FUND	В	440000	262.97	
544332	FABCLEAN	MULTIPLIER SHARE & STOCK ADVISORS PRIVATE LIMITED	S	296000	263	
532957	GOKAKTEX	KIRIT VASSA(PERSONAL)	S	35000	105.9	
532957	GOKAKTEX	NALINI TULSIDAS VASSA	В	34992	105.9	
532015	GRAVITY	HASMUKHLAL BHANJIBHAI THAKKAR	S	71431	5.07	
532015	GRAVITY	PIYUSH JASHAVANTLAL THAKKAR	S	62424	5.07	
532015	GRAVITY	SEEDLUXE ENTERPRISE PRIVATE LIMITED	В	140000	5.07	
540938	GUJHYSPIN	DIVYA VIRCHAND MOTTA	S	200000	21.85	
540938	GUJHYSPIN	DIVYA VIRCHAND MOTTA	В	10000	23.4	
540938	GUJHYSPIN	LIESHA CORPORATION PRIVATE LIMITED .	S	30000	22.52	
540938	GUJHYSPIN	LIESHA CORPORATION PRIVATE LIMITED .	В	100000	22.24	
513337	GUJTLRM	MULTITUDE GROWTH FUNDS LIMITED	S	9556353	13.12	
513337	GUJTLRM	NIRAV DINESHBHAI CHAUDHARI	S	2114649	13.87	
513337	GUJTLRM	NIRAV DINESHBHAI CHAUDHARI	В	2114649	13.82	
540134	IISL	PARASBEN KOCHAR	S	45161	8.33	
13295	IMEC	GREEN PEAKS ENTERPRISES LLP	S	15100	83.23	
38765	JSHL	MULTIPLIER SHARE & STOCK ADVISORS PRIVATE LIMITED	В	55000	7.56	
544341	LICL	JIGNESH AMRUTLAL THOBHANI	В	176000	75	
544341	LICL	NAVI FINSERV PRIVATE LIMITED	S	126400	78.75	
544341	LICL	NECTA BLOOM VCC - NECTA BLOOM ONE	S	124800	75	
544341	LICL	NECTA BLOOM VCC - REGAL FUND	S	124800	75	
544341	LICL	PREETI BHAUKA	В	192000	75	
544341	LICL	SELVAMURTHY AKILANDESWARI	В	105600	75.35	
544341	LICL	SMART HORIZON OPPORTUNITY FUND	В	254400	75	
344341	LICL	VARSHABEN JIGNESHKUMAR THOBHANI	В	128000	75	
31402	LWSKNIT	ASHAKAUR GOBINDSINGH DHAWDA	В	100000	19.8	
31402	LWSKNIT	NEO APEX VENTURE LLP	S	100000	19.84	
514060	MARKOBENZ	BETSY JOSEPH	В	96731	8.92	
514060	MARKOBENZ	BHAVISHYA ECOMMERCE PRIVATE LIMITED	S	538760	8.65	
514060	MARKOBENZ	JR SEAMLESS PRIVATE LIMITED	В	102160	8.64	
543579	NATURO	VANDANA KAMAL PODAR	S	100000	6.6	
543305	NAVODAYENT	SUNILKUMAR CHANDRAKANT MEHTA (HUF)	S	48000	7.91	



24th January, 2025

7.1
54.98
2.52
165.47
17.08
19.53
49.21
41.47
43.89
284.7
284.85
33.6
33.6
Price
1142.35
1142.35
2019.65
2019.65
14.05
14
14.02
230.75
230.75
72.9
1930.9
1930.9
9219.05
9219.05
168.17
2.48
191.65
191.65
638.65
638.65
1510
1510
119.25
119.25
316.84
2111.1
2111.1
1704.05
1704.05
976.2
976.2
1868.6



INFY	Infosys Limited	UBS PRINCIPAL CAPITAL ASIA LIMITED	SELL	485672	1868.6
JYOTICNC	Jy oti CNC Automation Ltd	UBS AG	BUY	379837	1222.05
JYOTICNC	Jy oti CNC Automation Ltd	UBS PRINCIPAL CAPITAL ASIA LIMITED	SELL	379837	1222.05
KKJEWELS	Kabra Jewels Limited	GIRIRAJ STOCK BROKING PRIVATE LIMITED	SELL	77000	249.91
KKJEWELS	Kabra Jewels Limited	MANSI SHARE AND STOCK ADVISORS PVT LTD	BUY	126000	242.6
KKJEWELS	Kabra Jewels Limited	YUGA STOCKS AND COMMODITIES PRIVATE LIMITED	SELL	55000	242.6
KPITTECH	KPIT Technologies Limited	UBS AG	BUY	95054	1347.6
KPITTECH	KPIT Technologies Limited	UBS PRINCIPAL CAPITAL ASIA LIMITED	SELL	95054	1347.6
LLOYDSME	Lloy ds Metals N Energy L	UBS AG	BUY	226695	1400.45
LLOYDSME	Lloy ds Metals N Energy L	UBS PRINCIPAL CAPITAL ASIA LIMITED	SELL	226695	1400.45
MANINFRA	Man Infra Ltd	UBS AG	BUY	579912	211.5
MANINFRA	Man Infra Ltd	UBS PRINCIPAL CAPITAL ASIA LIMITED	SELL	579912	211.5
MFSL	Max Fin Serv Ltd	UBS AG	BUY	1360443	1060.25
MFSL	Max Fin Serv Ltd	UBS PRINCIPAL CAPITAL ASIA LIMITED	SELL	1360443	1060.25
NGILPP1	Nakoda Group of Industrie	J B G ENERGY	BUY	20000	23
NGILPP1	Nakoda Group of Industrie	L7 HITECH PRIVATE LIMITED	SELL	20000	23
PAYTM	One 97 Communications Ltd	UBS AG	BUY	1866355	853.25
PAYTM	One 97 Communications Ltd	UBS PRINCIPAL CAPITAL ASIA LIMITED	SELL	1866355	853.25
ORIENTALTL	Oriental Trimex Limited	CORE4 MARCOM PRIVATE LIMITED	BUY	428746	10.34
POLICYBZR	PB Fintech Limited	UBS AG	BUY	150426	1689.9
POLICYBZR	PB Fintech Limited	UBS PRINCIPAL CAPITAL ASIA LIMITED	SELL	150426	1689.9
PERSISTENT	Persistent Systems Ltd	UBS AG	BUY	34679	6325.6
PERSISTENT	Persistent Systems Ltd	UBS PRINCIPAL CAPITAL ASIA LIMITED	SELL	34679	6325.6
RELIANCE	Reliance Industries Ltd	UBS AG	BUY	1096295	1263.2
RELIANCE	Reliance Industries Ltd	UBS PRINCIPAL CAPITAL ASIA LIMITED	SELL	1096295	1263.2
RECLTD	Rural Electrification Cor	UBS AG	BUY	251392	466.5
RECLTD	Rural Electrification Cor	UBS PRINCIPAL CAPITAL ASIA LIMITED	SELL	251392	466.5
SATKARTAR	Sat Kartar Shopping Ltd	EXPERTPRO REALTY PRIVATE LIMITED	SELL	97600	160.62
SHANTI	Shanti Overseas (Ind) Ltd	MAHOGANY ADVISORY AND TRADING LLP	SELL	192254	16.3
SHANTI	Shanti Overseas (Ind) Ltd	MANISH KUMAR HUF	BUY	200000	16.3
SHILPAMED	Shilpa Medicare Ltd	UBS AG	BUY	163006	818.05
SHILPAMED	Shilpa Medicare Ltd	UBS PRINCIPAL CAPITAL ASIA LIMITED	SELL	163006	818.05
STALLION	Stallion Ind Fluorochem L	ANUJ AGARWAL	BUY	510000	120.71
STALLION	Stallion Ind Fluorochem L	VINOD KUMAR	BUY	400000	126
TCS	Tata Consultancy Serv Ltd	UBS AG	BUY	163862	4160.7
TCS	Tata Consultancy Serv Ltd	UBS PRINCIPAL CAPITAL ASIA LIMITED	SELL	163862	4160.7
TBOTEK	TBO Tek Limited	UBS AG	BUY	101450	1629.5
TBOTEK	TBO Tek Limited	UBS PRINCIPAL CAPITAL ASIA LIMITED	SELL	101450	1629.5
TORNTPHARM	Torrent Pharma Ltd.	UBS AG	BUY	44810	3252.1
TORNTPHARM	Torrent Pharma Ltd.	UBS PRINCIPAL CAPITAL ASIA LIMITED	SELL	44810	3252.1
TVVISION	TV Vision Limited	INDIAN OVERSEAS BANK		229055	8.91
VBL	Varun Bev erages Limited	UBS AG		810700	545.35
VBL	Varun Bev erages Limited	UBS PRINCIPAL CAPITAL ASIA LIMITED		810700	545.35
ZOMATO	Zomato Limited	UBS AG	BUY	12037353	221.15
ZOMATO	Zomato Limited	UBS PRINCIPAL CAPITAL ASIA LIMITED		12037353	221.15



Disclosure:

Research Reports that are published by Nirmal Bang Securities Private Limited (hereinafter referred to as "NBSPL") are for private circulation only. NBSPL is a registered Research Analyst under SEBI (Research Analyst) Regulations, 2014 having Registration no. INH000001766. NBSPL is also a registered Stock Broker with National Stock Exchange of India Limited, BSE Limited, Metropolitan Stock Exchange of India Limited, Multi Commodity Exchange of India Limited and , National Commodity and Derivative Exchange Limited in Capital Market , Equity and Commodities derivatives segments and Currency Derivatives Segment .

NBSPL has other business divisions with independent research teams separated by Chinese walls, and therefore may, at times, have different or contrary views on stocks and markets.

NBSPL or its associates have not been debarred / suspended by SEBI or any other regulatory authority for accessing / dealing in securities Market since last 20 years. NBSPL, its associates or analyst or his relatives do not hold any financial interest (Except Investment) in the subject company. NBSPL or its associates or Analyst do not have any conflict or material conflict of interest at the time of publication of the research report with the subject company. NBSPL or its associates or Analyst or his relatives may or may not hold beneficial ownership of 1% or more in the subject company at the end of the month immediately preceding the date of publication of this research report.

NBSPL or its associates / analyst has not received any compensation / managed or co-managed public offering of securities of the company covered by Analyst during the past twelve months. NBSPL or its associates have not received any compensation or other benefits from the company covered by Analyst or third party in connection with the research report. Analyst has not served as an officer, director or employee of Subject Company. NBSPL / analyst has not been engaged in market making activity of the subject company.

Analyst Certification: The research analysts and authors of these reports, hereby certify that the views expressed in this research report accurately reflects my/our personal views about the subject securities, issuers, products, sectors or industries. It is also certified that no part of the compensation of the analyst(s) was, is, or will be directly or indirectly related to the inclusion of specific recommendations or views in this research. The analyst(s) principally responsible for the preparation of this research report and has taken reasonable care to achieve and maintain independence and objectivity in making any recommendations.



Disclaimer:

The Research Report is for the personal information of the authorized recipient and does not construe to be any investment, legal or taxation advice. NBSPL is not soliciting any action based upon it. Nothing in the research report shall be construed as a solicitation to buy or sell any security or product, or to engage in or refrain from engaging in any such transaction. In preparing the research report, we did not take into account the investment objectives, financial situation and particular needs of the reader.

The research report has been prepared for the general use of the clients of NBSPL and must not be copied, either in whole or in part, or distributed or redistributed to any other person in any form. If you are not the intended recipient you must not use or disclose the information in the research report in any way. Though disseminated to all the customers simultaneously, not all customers may receive the research report at the same time. NBSPL will not treat recipients as customers by virtue of their receiving the research report. The research report is not directed or intended for distribution to or use by any person or entity resident in a state, country or any jurisdiction, where such distribution, publication, availability or use would be contrary to law, regulation or which would subject NBSPL & its group companies to registration or licensing requirements within such jurisdictions.

The report is based on the information obtained from sources believed to be reliable, but we do not make any representation or warranty that it is accurate, complete or up-to-date and it should not be relied upon as such. We accept no obligation to correct or update the information or opinions in it. NBSPL or any of its affiliates or employees shall not be in any way responsible for any loss or damage that may arise to any person from any inadvertent error in the information contained in the research report. NBSPL or any of its affiliates or employees do not provide, at any time, any express or implied warranty of any kind, regarding any matter pertaining to this report, including without limitation the implied warranties of merchantability, fitness for a particular purpose, and non-infringement. The recipients of the research report should rely on their own investigations.

This information is subject to change without any prior notice. NBSPL reserves its absolute discretion and right to make or refrain from making modifications and alterations to this statement from time to time. Nevertheless, NBSPL is committed to providing independent and transparent recommendations to its clients, and would be happy to provide information in response to specific client queries.

Before making an investment decision on the basis of research report, the reader needs to consider, with or without the assistance of an adviser, whether the advice is appropriate in light of their particular investment needs, objectives and financial circumstances. There are risks involved in securities trading. The price of securities can and does fluctuate, and an individual security may even become valueless. International investors are reminded of the additional risks inherent in international investments, such as currency fluctuations and international stock market or economic conditions, which may adversely affect the value of the investment. Opinions expressed are subject to change without any notice. Neither the company nor the director or the employees of NBSPL accept any liability whatsoever for any direct, indirect, consequential or other loss arising from any use of the research report and/or further communication in relation to the research report. Here it may be noted that neither NBSPL, nor its directors, employees, agents or representatives shall be liable for any damages whether direct or indirect, incidental, special or consequential including lost revenue or lost profit that may arise from or in connection with the use of the information contained in the research report.

Copyright of this document vests exclusively with NBSPL.

Our reports are also available on our website

Registration granted by SEBI and certification from NISM in no way guarantee performance of NBSPL or provide any assurance of returns to investors.

Nirmal Bang Research (Division of Nirmal Bang Securities Pvt. Ltd.)

B-2, 301/302, Marathon Innova, Opp.Peninsula Corporate Park Off. Ganpatrao Kadam Marg Lower Parel(W), Mumbai-400013 Board No.: 91 22 6723 8000/8001

Fax.: 022 6723 8010